



INTERNATIONAL JOURNAL OF ENGINEERING SCIENCES & RESEARCH TECHNOLOGY

IMPLEMENTATION OF MANET CONTROL PACKET DROP USING BAIT DETECTION APPROACH

M V Narayana*, Dr.G Narsimha, Prof. SSVN Sarma

*Research Scholor, JNTU Kakinada, India

Department of CSE, JNTUH College of Engineering, Jagityal, India

Department of CSE, Vagdevi College of Engineering, Warangal, India

DOI: 10.5281/zenodo.47008

ABSTRACT

The conception following this development is the communication between nodes with the purpose of nodes cooperating with a piece of other. The expansion of mean nodes can direct to severe security concern; such nodes may interrupt the routing process. In this environment to prevent or detect malicious nodes, an instigation of greenhole or collaborative blackhole attack must be a dispute. This issue attempt to declaration by designing a Dynamic Routing (DR)-based routing technique, which is referred to as the helpful Bait Detection System (BDS) which integrate the compensation of both proactive and reactive security architectures. Our BDS technique equipment and knock over tracing performance helps in achieving the fixed target. Finally, the simulation result are obtained, appearance of the happening of malicious-node attacks, the BDS outperforms the DSR network, and Adhoc On-Demand Distance Vector(AODV) Routing protocols in terms of mounting packet delivery ratio and routing overhead and throughput.

KEYWORDS: Bait Detection Scheme (BDS), Collaborative Blackhole Attacks, Dynamic Routing (DR), Greenhole Attacks, Malicious Node, Mobile Adhoc Network (MANET).

INTRODUCTION

In Mobile Adhoc Network (MANET), a group of inter connected nodes which are act as wireless communication adapters and form a dynamic network. Every node is acting as router in this network. The unique features of MANETs draw a tremendous attention in the cyber and general society. The previous research is based on the friendly environment, channel access and multi hop routing but now a day's security in nodes with a hostile environment got a good concern among the user. This article considered the fundamental concept of security problem in MANET based on the basic functionality in data delivering. The characteristics like dynamic topology, limitations in energy resource, storage device and communication channel threaten the research community to develop more and more secure system to prevent the user from data loss and reliability. These MANETs used for very secure and important applications such as military emergency operations and preparedness and response operations.

MANETs are categorized into three types based on the features:

- 1. All mobile nodes are connected to the fixed internet gateway nodes in Internet based Mobile Adhoc Network (I-MANET). This kind of networking is an emerging technology which supports for majorly self organized mobile network environment.
- 2. A communication maintain between heavy load vehicles by using Vehicular Adhoc Networks (VANET). This network is a form of MANET which provides communication among certain range vehicles. Initially all the vehicles are equipped with VANET devices to form adhoc Network. In this wireless network, every will communicate by using these devices.

ISSN: 2277-9655 (I2OR), Publication Impact Factor: 3.785

3. Intelligent Vehicular Adhoc Networks (I-VANET) is another type of artificial intelligence which is using when collisions, accidents are happened. This network uses WIFI IEEE 802.11 and WiMAX IEEE 802.16 for simple and efficient communication between vehicle nodes with dynamic mobility feature [5].

MANETs are highly vulnerable to routing attacks because these networks are having the features like mobility, dynamic topology. Some of the attacks are like black hole and green hole attacks. A node (called black hole node) is broadcasts the malicious information like that having the shortest path to the destination node in black hole attack. By this the malicious node will create "fake" shortest route to destination by using forge Route Reply (RREP) and attract all the data packets in the network, then discard the data packets without forward to its immediate node towards destination node. A node initially not identify as malicious node until it shows its own nature in green hole attacks. These nodes are preventing the trust based security from detecting its presence in the network.

Generally Routing protocols are categorized into three types as mentioned below:

- (a) Proactive and Reactive MANET protocols: Proactive MANET protocols keeps on updating network topology information constantly ensuring that its available to all the nodes. These protocols reduce network latency and increases data overhead by updating routing information constantly. Reactive MANET protocols determine the routing paths only when required. Example of reactive protocol is AODV (Ad-hoc On Demand Distance Vector).
- (b) Hybrid MANET routing protocols: Hybrid MANET protocols are the integration of both reactive and proactive MANET protocols. Hybrid protocols combines the advantages of both reactive and proactive protocols resulting in better performance protocols that could adjust dynamically to different network conditions.
- (c) High-Level MANET protocols: High-Level MANET protocols automate processes involved in establishing the Wi-Fi connection between the mobile devices. allowing them to send and receive messages among them.

Due to the general convenience of mobile devices, Mobile Adhoc NETworks (MANETs) are wide used for numerous necessary applications like military predicament operations, emergency preparation and response operations. This is often primarily thanks to their infrastructures property. In a MANET, every node not solely works as a number however may act as a router. Whereas receiving information, nodes additionally would like cooperation with one another to forward the information packets, thereby forming a wireless native space network. These nice options additionally accompany serious drawbacks from a security purpose of read.

Indeed, the said applications impose some tight constraint on the safety of the topology, routing, and information traffic. For example, the presence and cooperation of malicious nodes within the network might disrupt the routing method, resulting in a wrong of the network operations. Several analysis works have centre on the safety of MANETs. Most of them manage interference and detection approaches to conflict individual misbehaving nodes. During this regard, the effectiveness of that approach becomes weak once multiple malicious nodes conspire along to initiate a cooperative attack, which can result to additional shattering damages to the network [3].

The dearth of any infrastructure promotes with the dynamic topology feature of MANETs build these networks particularly at risk of routing attacks like blackhole and greenhole (known as variants of blackhole attacks). In blackhole attacks a node transmits a malicious broadcast informing that it's the shortest path to the destination, with the goal of intercept messages [5]. During this case, a malicious node (so-called blackhole node) will attract all packets by persecution cast Route Reply (RREP) packet to incorrectly claim that "fake" shortest route to the intention then discard these packets while not forwarding them to the destination.

In greenhole attacks, the malicious node isn't at first recognized per since it turns malicious exclusively at a later time, preventing a trust-based safety resolution initial security work its presence within the network. It then by selection throw-outs /forwards the information packets once packets undergo it. During this paper, our focus is on security work greenhole /collaborative blackhole attacks employing a dynamic routing (DR)-based routing technique. DSR involves 2 main processes: route discovery and route preservation. To execute the route discovery section, the supply node broadcasts a Route Request (RREQ) packet through the network. The Associate in the mean intermediate node has routing data to the destination in its route cache, it'll reply with a RREP to the supplied node [8]. Once the RREQ is forwarded to a node, the node adds its address data into the route record within the RREQ packet. Once the destination receives the RREQ, it will recognize every treated node's address among the route. The destination node depends on the collected routing data among the packets so as to send a reply RREP



ISSN: 2277-9655

(I2OR), Publication Impact Factor: 3.785

message to the supply node on the side of the full routing data on the established route. DSR doesn't have any detection mechanism. However the supplied node will get all route data regarding the nodes on the route. In our approach, we tend to create use of this feature.

In this mechanism so-called bait detection system (BDS) is given that effectively detects the malicious nodes that conceive to launch greenhole/collaborative blackhole attacks. In our time the address of Associate in adjacent node as employed as bait destination address to bait malicious nodes to send a reply RREP message and malicious nodes are detected employing a reverse tracing technique. Any detected malicious node is unbroken in an exceedingly blackhole list so all alternative nodes that participate to the routing of the message are alerted to prevent communication with any node in this list [11]. In contrast to previous works, the benefit of BDS lies within the incontrovertible fact that it integrates the proactive and reactive defence architectures to attain the same goal.

In this paper, we explained introduction in Section I, the related work discussed in Section II. We presented the poposed approach in Section III, and in Section IV discussed the results analysis. Finally the conclusion and future work in section V.

RELATED WORK

Chin-Feng Lai et al, IEEE (2015). It depicts in solving the issues of blackhole and grayhole attacks caused by malicious nodes by designing a Dynamic Source Routing (DSR) mechanism known as Cooperative Bait Detection Scheme (CBDS). It combines the advantages of both proactive and reactive detection schemes to detect malicious nodes as proactive detection scheme monitors nearby nodes by avoiding attacks in initial stage and reactive detection scheme triggers only when detection node detects significant drop in delivery ratio. It achieves its goal with Reverse tracing technique. Cooperative Bait Detection scheme is proposed to detect malicious nodes in MANET for the grayhole and blackhole attacks.[2]

Jian-Ming Chang, Po-Chun Tsou,et al, (2015). This paper details Encouraging cooperation and deterring selfish behaviours are important for proper operations of mobile ad hoc networks (MANETs). For this purpose, most previous efforts rely on either reputation systems or price systems. However, these systems are neither sufficiently effective in providing cooperation incentives nor sufficiently efficient in resource consumption. Nodes in both systems can be uncooperative while still being considered trustworthy. Also, information exchange between mobile nodes in reputation systems.

Haiying Shen, Ze Li et al, (2015). It gives the details of encouraging cooperation and deterring selfish behaviours are important for proper operations of mobile ad hoc networks (MANETs). For this purpose, most previous efforts rely on either reputation systems or price systems. However, these systems are neither sufficiently effective in providing cooperation incentives nor sufficiently efficient in resource consumption. Nodes in both systems can be uncooperative while still being considered trustworthy. Also, information exchange between mobile nodes in reputation systems and credit circulation in price systems consumes significant resources.

PROPOSED APPROACH

The Proposed method is a detection theme referred to as the bait detection theme (BDS) that aims at sleuthing and prevents malicious nodes launching the greenhole / collaborative blackhole attacks in MANETs. In our advance, the source node stochastically selects associate degree, adjacent node with that to cooperate, within the sense that the address of this node is employed as a bait destination address to bait malicious nodes to send a reply RREP message. Malicious nodes square measure thereby detected and prevented from taking part within the routing operation, using a reverse tracing technique. During this setting, it's assumed that when a major drop happens within the packet delivery quantitative relation, an alarm is shipped by the destination node back to the supply node to trigger the detection mechanism once more [4].

Our BDS theme merges the advantage of proactive detection within the initial step and the superiority of reactive response at the next steps in order to scale back the resource wastage. BDS is DSR-based. As such, it will establish all the addresses of nodes within the chosen routing path from a supply to destination when the supply has received the RREP message. However, the supply node might not necessarily be ready to establish which on the intermediate nodes has the routing data to the destination or that has the reply RREP message or the malicious node reply solid RREP.



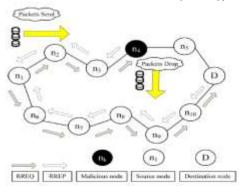


Figure 1. Blackhole attack-node n4 drops all the data packets.

This state of affairs could result in having the supply node causing its packets through the pretend shortest path chosen by the malicious node, which can then lead to a blackhole attack [3].

To resolve this issue, the operation of a HELLO message is accessory to the BDS to assist every node in characteristic that nodes area unit their adjacent nodes inside one hop. This performs assists in causing the bait address to lure the malicious nodes and to utilize the reverse tracing program of the BDS to observe the precise addresses of malicious nodes. The molestation RREQ packets area a unit almost like the first RREQ packets, except that their intention take in hand is that the bait address. The BDS theme contains 3 steps: 1) the initial bait step; 2) the initial turn round tracing step; and 3) the shifted to reactive defence step, i.e., the DSR route discovery begin the process. The primary step area unit initial proactive defence steps, whereas the third step may be a reactive defence step.

Bait initial Step

The goal of the bait section is to tempt a malicious node to send a reply RREP by causation the bait RREQ that it's accustomed advertising itself as having the shortest path to the node that detains the packets that were converted in to realize this goal, the subsequent technique is meant to come up with the destination address of the bait RREQ. The supply node stochastically selects associate node into adjacent node, inside its one-hop neighbourhood nodes and cooperates with this node by taking its address because the destination address of the bait RREQ. Since every molestation is completed stochastically and also the adjacent node would be modified if the node affected, the bait wouldn't stay unchanged. The bait section is activated whenever the bait RREQ is distributed before seeking the initial routing path. The follow-up bait section analysis procedures square measure as follows [2].

First, if the node had not launched a blackhole attack, then when the supplied node had sent out the RREQ, there would be different nodes reply RREP additionally to it of the node. This means that the malicious node existed within the reply routing thus, the reverse tracing program within the next step would be initiated so as to discover this route. If solely the node had sent the reply RREP, it means there was no different malicious node gift within the network, which the BDS had initiated the DR route discovery section. Second, it was the malicious node of the blackhole attack, then when the supplied node had sent the RREQ, different nodes would have conjointly sent reply RREPs. This could indicate that malicious nodes existed within the reply route.

During this case, the reverse tracing program within the next step would be initiated to discover this route. If near node deliberately gave no reply RREP, it might be directly listed on the blackhole list by the supplied node. If solely the near node had sent a reply RREP, it might mean that there was no different malicious node within the network, except the route that had provided during this case, the route discovery section of DR are is started. The route that gives won't be listed within the selections provided in the route discovery section.

Shifted to Reactive Defence Phase

After the on top of initial proactive defence (steps A and B), the DR route discovery method is activated. Once the route is established and if at the destination is found that the packet delivery magnitude relation considerably falls to the brink, the sight ion theme would be triggered once more to detect for continuous maintenance and time period



ISSN: 2277-9655 (I2OR), Publication Impact Factor: 3.785

reaction potency. The brink could be a varied price within the [93%, 98%] which will be adjusted in step with the present network potency. The initial threshold price is about to ninetieth. I have gotten designed a dynamic threshold rule that controls the time once the packet delivery magnitude relation falls underneath a similar threshold. If the downward time is shortened, it implies that the malicious node area unit still gift within the network. In this case, the brink ought to be adjusted upward. Otherwise, the brink is going to be lowered [1].

The operations of the BDS area unit captured. It has to be detected that the BDS offers the likelihood to get the dubious path data of malicious nodes still as that of sure nodes; thereby, it will determine the sure zone by merely watching the malicious nodes reply to each RREP. Additionally, the BDS is capable of observing whether or not a malicious node would drop the packets or not. As a result, the proportion of bearing packets is unnoticed, and malicious nodes launching a greenhole attack would be detected by the BDS a similar means as those launching blackhole attacks area unit detected.

Performance Metrics

1) Packet Delivery Ratio: Is often outlined because the quantitative relation of the quantity of packets received at the destination and the number of packets sent by the make available. Here, $pktd_i$ is the number of packets external by the intention node with the *i*th function, and pkt_{si} is that the variety of packets sent by the supply node within the *i*th function. The characteristic packet delivery quantitative relation of the application traffic n, which is denoted by PDR, is obtained as

$$PDR = 1/n \sum_{i=1}^{n} (pktdi/pktsi)$$
 (1)

2) Routing Overhead: This metric represents the ratio of the amount of routing-related control packet transmissions to the amount of data transmissions. Here, cpki is the number of control packets transmitted in the ith function traffic, and pkti is the number of data packets transmitted in the ith appliance traffic. The average routing overhead of the purpose traffic n, which is denoted by RO, is obtained as

$$RO = 1/n\sum_{i=1}^{n} (cpki/pkti)$$
 (2)

3) Average End-to-End Delay: This is defined as the common time taken for a packet to be transmitted from the source to the destination. The total delay of packets external by the destination node is di, and the quantity of packets received by the destination node is pktdi. The average end-to-end delay of the application traffic n, which is denote by E, is obtain as

$$E=1/n\sum_{i=1}^{n}(di/pktdi)$$
 (3)

4) **Throughput:** This is defined as the total of data (bi) that the destinations receive them from the source separated by the time (ti) it takes for the destination to get the final packet. The throughput is the numeral of bits transmitted per second. The throughput of the application traffic n, which is denoted by T, is obtained as

$$T = 1/n \sum_{i=1}^{n} (bi/ti) \tag{4}$$

First, we tend to study the packet delivery quantitative relation of the BDS and DR for various thresholds once the share of malicious nodes within the network varies from third to five hundredth. The most speed of nodes is ready to 20m/s. Here, the edge price is ready to half of one mile, 96%, and also the action threshold, severally. The results capture in Fig. 6, may be ascertained that DR drastically suffers from blackhole attacks once the share of malicious nodes will increase. This can be attributed tothe actual fact that DR has no secure technique for detecting/ preventing blackhole attacks [3].

Our BDS theme shows the next packet deliverance quantitative relation compared there upon of DR. Even within the case wherever four-hundredth of the entire nodes within the network are malicious, the BDS theme still with success detects those malicious nodes whereas keeping the packet delivery quantitative relation higher than ninetieth. A threshold of ninety fifth would then end in earlier route detection than once the edge is eighty nine or is ready for the dynamic threshold price. Thus, the packet delivery quantitative relation once employing a threshold of ninety fifth is beyond that obtained once employing a threshold of eighty fifth or the dynamic threshold.



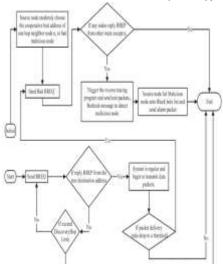


Figure 2.Flow chart for Operations of the BDS

Second, we tend to study the routing overhead of the BDS and DR for various thresholds. It may be ascertain that once the amount of malicious nodes will increase, DR produces all-time low routing overhead compared with the BDS. This can be attributed to the actual fact that DSR has no intrinsic security technique or defensive mechanism. In fact, the routing overhead created by the BDS for various thresholds may be a little beyond that created by DSR Consequently; Exchange ought to be created between routing overhead and packet delivery quantitative relation [12].

SIMULATION RESULTS

NS2 is an open- source simulation tool that runs on Linux. It is a discrete event simulator targeted at networking research and provides substantial support for simulation of routing, multicast protocols and IP protocols, such as UDP, TCP over wired and wireless (local and satellite) networks. It has many advantages that make it a useful tool, such as support for multiple protocols and the capability of graphically detailing network traffic.



Figure 3. Communication for source node to designations node using MANET



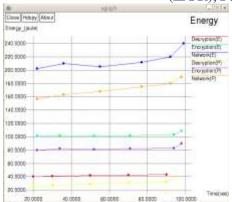


Figure 4. BDS approach in various level of energy comparison

It can be observed that when the percentage of malicious nodes increases, DR produces the lowest routing overhead compared with all other schemes including the BDS. The BDS is able to achieve proactive detection in the initial stage and then change into reactive response in the later stage. Through this feature, the advantage of proactive detection and the superiority of reactive response can be merged to reduce the waste of resource. So the energy level is reduced to the source node and the designation node packet transfer power value is efficient.




Figure 5. greenhole and blackhole attack for packet drop

Figure 5 shows the variation of Packet Drop Ratio (PDR) with malicious node ratios for Denial of Service (DOS) attack. The Packet drop ratio is the ratio of the number of delivered data packets to the destination. This illustrates the level of drop the packet to the destination. The greater value of the packet drop ratio is reduced means the better performance of the protocol.

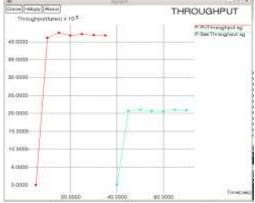


Figure 6. Throughput vs. malicious node ratio for DOS attack

Figure 6 represents the variation of throughput with change in the malicious node ratio in case of DOS attack. Throughput is the rate of successful message delivery over a communication channel. Higher the throughput, better



ISSN: 2277-9655

(I2OR), Publication Impact Factor: 3.785

is the protocol. The throughput is low in case of ideal condition. RCA raises the value of throughput which is further increased by BDS. The throughput after BDS however, shows a variable trend (it is lower than the throughput value before implementing BDS in some cases while in another it is higher). This too remains an area for further improvement.



Figure 7. PDR vs. greenhole node ratio for blackhole attacks

Figure 7 shows the variation of Packet Delivery Ratios (PDR) with greenhole node ratio for black hole attacks. The Packet delivery ratio is the ratio of the number of delivered data packets to the destination. This illustrates the level of delivered data to the destination. The greater value of packet delivery ratio means the better performance of the protocol.

PDR = Σ Number of packet receive / Σ Number of packet sent (5)

CONCLUSION

It has been analyzed that the protection threats associate degree of ad-hoc network facing and it gives the protection objective that requires to be achieved so that the security data application of associate degree ad-hoc networks should have a high degree of security. On the opposite hand ad-hoc network are inherently susceptible to precaution attacks and are desired to form the network safer and stronger to adapt the hard necessities. The pliability ease and speed with these networks are often originated involving their gain wider function. This leaves Ad-hoc networks wide open for analysis to satisfy the hard applications. The analysis on painter security remains in its early stage to the present proposals and are generally attacked-oriented. They determine many security threats which enhance the present protocol or propose a replacement protocol to prevent such threats. The results of the solutions are designed expressly with the BDS technique combined with each proactive and reactive detection scheme which reinforces its potency of detection. It is often indulged for each self deployed node topologies, moreover, to haphazardly deployed node topologies.

REFERENCES

- 1. P.-C. Tsou, J.-M. Chang, H.-C. Chao, and J.-L. Chen, "CBDS: A cooperative bait detection scheme to prevent malicious node forMANET based on hybrid defense architecture," in Proc. 2nd Intl. Conf. Wireless Commun., VITAE, Chenai, India, Feb. 28–Mar., 03, 2011, pp. 1–5.
- 2. S. Corson and J. Macker, RFC 2501, Mobile Ad hoc Networking (MANET): Routing Protocol Performance Issues and Evaluation Considerations, Jan. 1999. (Last retrieved March 18, 2013). [Online]. Available: http://www.elook.org/computing/rfc/rfc2501.html
- 3. C. Chang, Y.Wang, and H. Chao, "An efficientMesh-based core multicast routing protocol onMANETs," J. Internet Technol., vol. 8, no. 2, pp. 229–239, Apr. 2007.
- 4. D. Johnson and D. Maltz, "Dynamic source routing in ad hoc wireless networks," Mobile Comput., pp. 153–181, 1996.
- 5. I. Rubin, A. Behzad, R. Zhang, H. Luo, and E. Caballero, "TBONE: A mobile-backbone protocol for ad hoc wireless networks," in Proc. IEEE Aerosp. Conf., 2002, vol. 6, pp. 2727–2740.
- 6. A. Baadache and A. Belmehdi, "Avoiding blackhole and cooperative blackhole attacks in wireless ad hoc networks," Intl. J. Comput. Sci. Inf.Security, vol. 7, no. 1, 2010.



ISSN: 2277-9655 (I2OR), Publication Impact Factor: 3.785

- 7. S. Marti, T. J. Giuli, K. Lai, and M. Baker, "Mitigating routing misbehaviour in mobile ad hoc networks,"
- in Proc. 6th Annu. Intl. Conf. MobiCom, 2000, pp. 255–265.
 8. K. Vishnu and A. J Paul, "Detection and removal of cooperative black/gray hole attack in mobile ad hoc networks," Int. J. Comput. Appl., vol. 1, no. 22, pp. 28–32, 2010.
- 9. K. Liu, D. Pramod, K. Varshney, and K. Balakrishnan, "An Acknowledgement based approach for the detection of routing misbehavior in MANETs," IEEE Trans. Mobile Comput., vol. 6, no. 5, pp. 536–550, May 2007.
- 10. H. Deng, W. Li, and D. Agrawal, "Routing security in wireless ad hoc network," IEEE Commun. Mag., vol. 40, no. 10, Oct. 2002.
- 11. S. Ramaswamy, H. Fu, M. Sreekantaradhya, J. Dixon, and K. Nygard, "Prevention of cooperative blackhole attacks in wireless ad hoc networks," in Proc. Int. Conf. Wireless Netw., Jun. 2003, pp. 570–575.